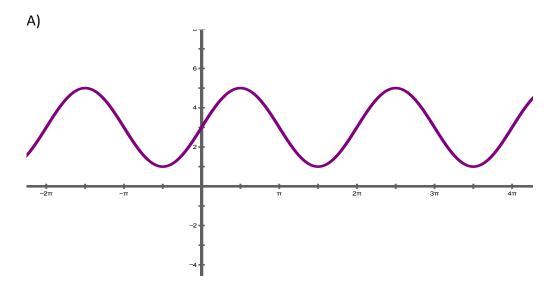
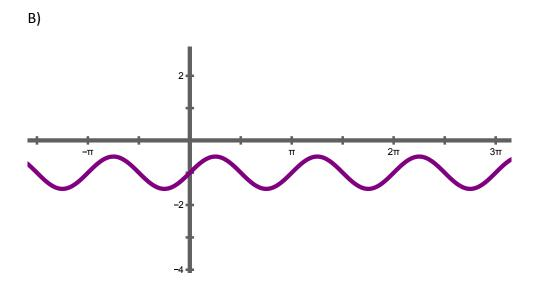
## Section 4.5 – Graphs of Sine & Cosine Functions (Day 4)

## Homework for 4.5 day 4

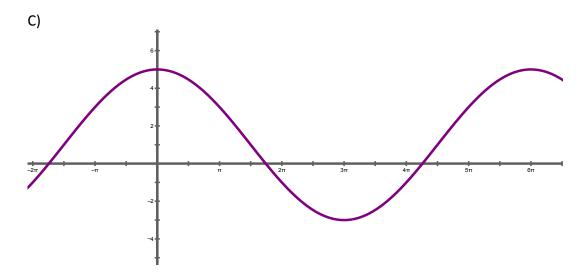
1. Write the equation that represents the following sinusoid graphs:

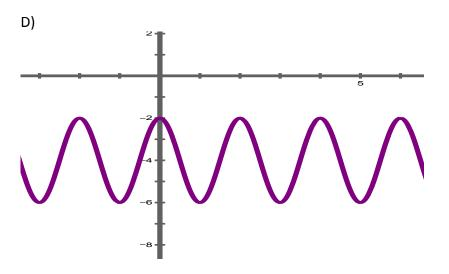




Precalculus CP 1 Page 3 of 5

Section 4.5 – Graphs of Sine & Cosine Functions (Day 4)



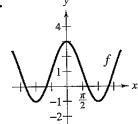


## Section 4.5 – Graphs of Sine & Cosine Functions (Day 4)

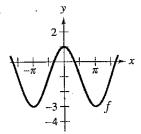
2. Sketch the graph and write the sinusoidal model that represents the height of a rider above the ground y in terms of the time, t, if the rider gets on the ride at time 0 with a height of 0 feet, and then reaches the maximum height of 70 feet for the 1<sup>st</sup> time 80 seconds later

3. Write the equations for #63-70 from page 329 in your textbook (here is a scan of them)

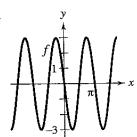
63.



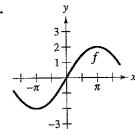
64.



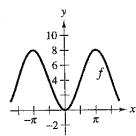
67.



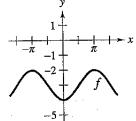
68.



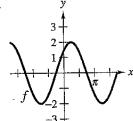
65.



66.



69.



70.

